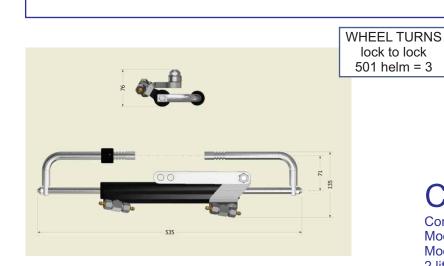
Commander HYDRAULIC STEERING FOR OUTBOARD MOTORS

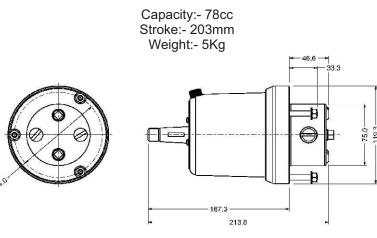


COMKIT-6

For pleasure use on Outboards up to single 150HP *for twin outboards use COMKIT1*



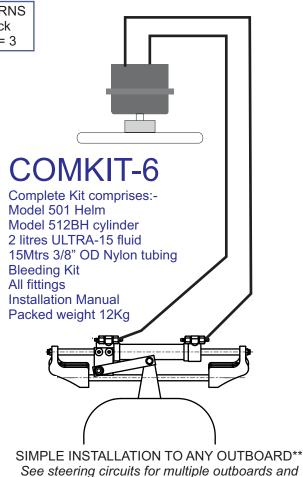
Model 512BH Cylinder dimensions



Model 501 Helm pump dimensions

Model 501 Capacity:-28cc/rev In-built Lock valve Maximum working pressure:- 800psi Absolute maximum pressure:- 1000psi Weight:- 5Kg

See also optional helm choices for rear-mount, wedge and tilting helms for this kit



catamaran installation options. **For some model Honda and other 4-strokes the 512BH-Honda version or 512BH-MERC is required

512BH-Honda version or 512BH-MERC is required to avoid interference on motor cowling. Check selection chart to confirm.

